LOSS OF EMPLOYMENT 5/2020

Loss of employment cases soared to 10,048 in May due to the impact from Covid-19. Total LOE figures for 2020 now stand at 31,829. Closure of business remains the leading cause of retrenchment, with the largest contributor to that being the Wholesale and Retail sector.

MAY 2020 RETRENCHMENT FIGURES

INCREASED BY 17% M-O-M, MAKING IT THE MONTH WITH THE HIGHEST NUMBER OF CASES IN 2020.

M-O-M = MONTH ON MONTH

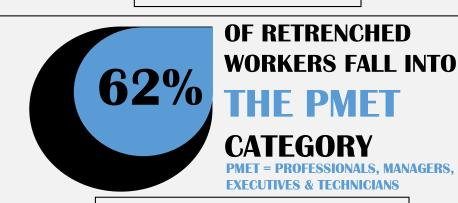
THE NUMBERS

THE

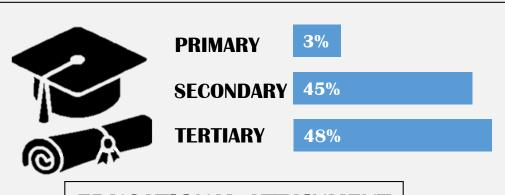
ACCOMODATION, FOOD & BEVERAGES

SECTOR NOW RANKS AS ONE OF THE TOP 3
INDUSTRIES WITH THE HIGHEST LOE RATES, AFTER
MANUFACTURING AND WHOLESALE & RETAIL

INDUSTRY



OCCUPATION CATEGORY



EDUCATIONAL ATTAINMENT

21,682
EIS APPLICATIONS
WERE
APPROVED

AS OF 29TH MAY



NUMBER OF APPLICATIONS

TOP 3 CAUSES

1. CLOSURE OF BUSINESS2. DOWNSIZING3. VSS/MSS

CAUSES



MALE TO FEMALE RATIO REMAINS CONSTANT AT

3:2




GENDER



55% OF THE APPLICANTS EARNED BELOW RM3,000 PER MONTH

WAGE LEVEL



85% of those laid of

PERMANENT POSITION

PREVIOUS JOB STATUS

APPROVED CLAIMS:

50,702 JSA 151 RIA 6,302 ERA



NUMBER OF APPROVED CLAIMS

SELANGOR & KUALA LUMPUR

EXPERIENCED THE HIGHEST VOLUME OF TRAFFIC (APPLICATIONS + CLAIMS)

VOLUME





JOB PLACEMENTS 5/2020

As of May, 8,767 individuals successfully re-entered the job market. Most jobseekers will work as professionals. Individuals aged below 40 were viewed most favorably by hiring managers.

91.1% EIS INSURED PERSONS (EIS)

6.9% ORDINARY APPLICANTS

2.0% DISABLED WORKERS (RTW)

WERE EMPLOYED

THE NUMBERS

THE JOB MARKET

IN THE MONTH OF MAY

NUMBER OF PLACEMENTS



3:2

MEN TO WOMEN REJOINING THE WORKFORCE

GENDER

MONTHLY SALARY OF

RM3,000

OR BELOW

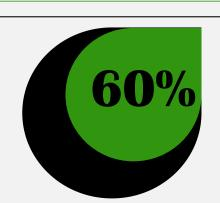
OFFERED SALARY



SELANGOR HAD THE **MOST PLACEMENTS**

(20%)

PLACEMENT LOCATION



WERE RE-HIRED AS PMETS

PMET = PROFESSIONALS, MANAGERS,

OCCUPATION CATEGORY



EMPLOYED

93%

SELF- 7%

EMPLOYMENT CATEGORY

MOST OF THE HIRED **JOBSEEKERS HAD A**

SPM QUALIFICATION

OR ITS EQUIVALENT

CURRENT MARKET



20% OF PLACEMENTS WERE IN THE MANUFACTURING

INDUSTRY

INDUSTRY

HIRING WAS MOST ACTIVE

30-34 † † † † †

AGE GROUP

EMPLOYMENT SERVICES

IN TOTAL, 33,888 **CASES WERE REFERRED** TO EMPLOYMENT SERVICES (ES) 26,481

WERE MOTIVATED TO RE-**ENTER THE LABOR MARKET**

AS OF MAY,

16,965 **VACANCIES**

HAVE BEEN COLLECTED



